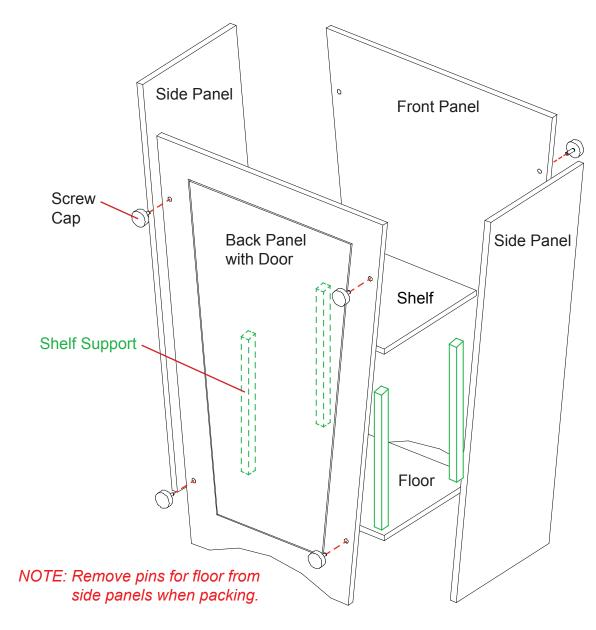
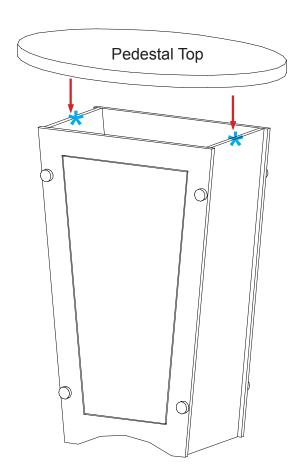
Setup Instructions:

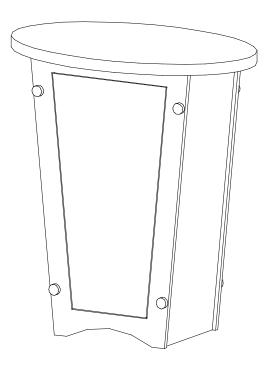
- 1) Attach pins at bottom interior of side panels. Note: Pins are designed to be slightly angled.
- 2) Use screw caps to secure the side panels to front panel and back panel with door.
- 3) Slide floor into the bottom of assembled pedestal base. The floor will sit on pins of the side panels.
- 4) Connect shelf supports with Velcro inside of panels, then place shelf on top of supports.
- 5) Attach pedestal top to assembled pedestal base. See Pedestal Top Attachment detail.



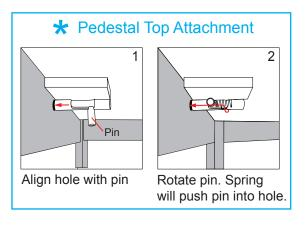
Pedestal Base Assembly



Pedestal Top Attachment



Completed Pedestal Assembly







Top View of Each Level

